

22-23 Climate Survey for Students

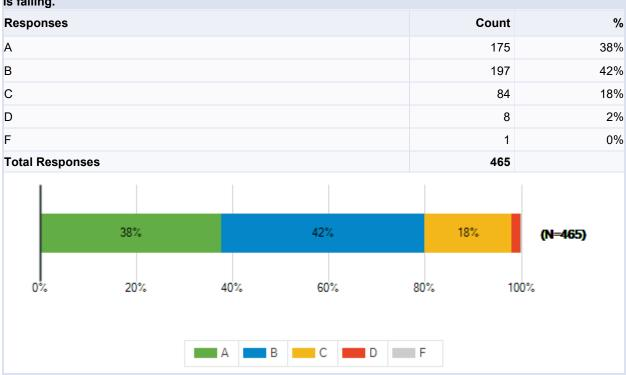
Survey Results

Ryon Middle School

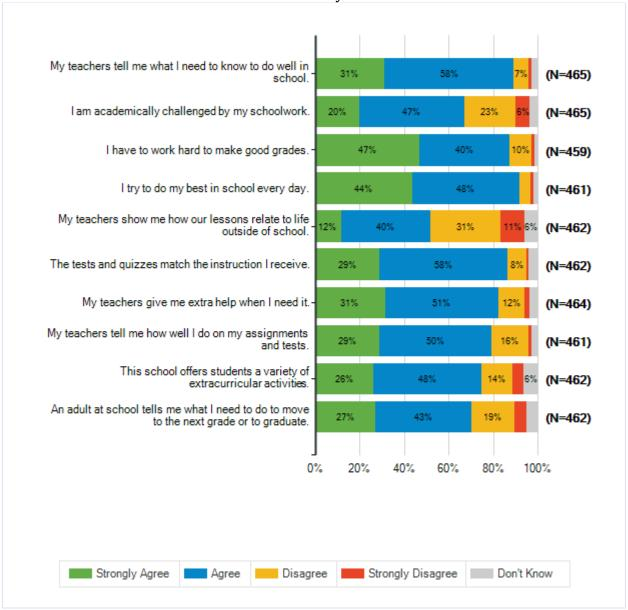
Lamar Consolidated ISD February 1 - March 21, 2023



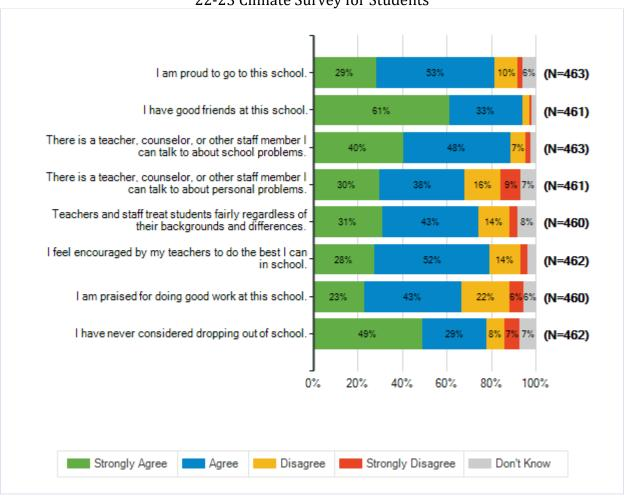
Students receive grades of A, B, C, D or F to report the quality of their work. What grade would you give the overall quality of the education at your school? On this scale, A represents outstanding, C is average and F is failing.



&r	ıbsp						
Но	ow strongly do you agree or d	lisagree wit	h each of th	e following sta	atements?		
		Strongly Agree	Agree	Disagree	Strongly Disagree	Don't Know	Total Responses
	My teachers tell me what I	145	270	31	5	14	
(a)	need to know to do well in school.	31%	58%	7%	1%	3%	465
	I am academically challenged	93	218	108	29	17	
(b)	by my schoolwork.	20%	47%	23%	6%	4%	465
	I have to work hard to make	216	184	46	6	7	
(c)	I have to work hard to make good grades.	47%	40%	10%	1%	2%	459
	14m.4- d- m. h - 4 % h l	202	221	23	5	10	
(d)	I try to do my best in school every day.	44%	48%	5%	1%	2%	461
	My teachers show me how	54	186	144	50	28	
(e)	our lessons relate to life outside of school.	12%	40%	31%	11%	6%	462
	The tests and quizzes match	134	266	38	4	20	
(f)	the instruction I receive.	29%	58%	8%	1%	4%	462
	Mar to a charactive was existed	146	236	54	10	18	
(g)	My teachers give me extra help when I need it.	31%	51%	12%	2%	4%	464
	My teachers tell me how well	134	231	76	7	13	
(h)	I do on my assignments and tests.	29%	50%	16%	2%	3%	461
	This school offers students a	122	224	63	24	29	
(i)	variety of extracurricular activities.	26%	48%	14%	5%	6%	462
	An adult at school tells me	126	198	89	25	24	
(j)	what I need to do to move to the next grade or to graduate.	27%	43%	19%	5%	5%	462



&r	bsp						
Но	w strongly do you agree or d	lisagree wit	h each of th	e following st	atements?		
		Strongly Agree	Agree	Disagree	Strongly Disagree	Don't Know	Total Responses
	I am proud to go to this	132	246	47	10	28	
(a)	school.	29%	53%	10%	2%	6%	463
	I have good friends at this	282	151	14	5	9	
(b)	school.	61%	33%	3%	1%	2%	461
	There is a teacher, counselor,	187	223	31	11	11	
(c)	or other staff member I can talk to about school problems.	40%	48%	7%	2%	2%	463
	There is a teacher, counselor, or other staff member I can	138	176	74	42	31	
(d)	talk to about personal problems.	30%	38%	16%	9%	7%	461
	Teachers and staff treat students fairly regardless of	143	198	64	18	37	
(e)	their backgrounds and differences.	31%	43%	14%	4%	8%	460
	I feel encouraged by my	128	238	64	15	17	
(f)	teachers to do the best I can in school.	28%	52%	14%	3%	4%	462
	I am praised for doing good	106	200	99	29	26	
(g)	I am praised for doing good work at this school.	23%	43%	22%	6%	6%	460
	I have never considered	226	134	36	33	33	
(h)	dropping out of school.	49%	29%	8%	7%	7%	462

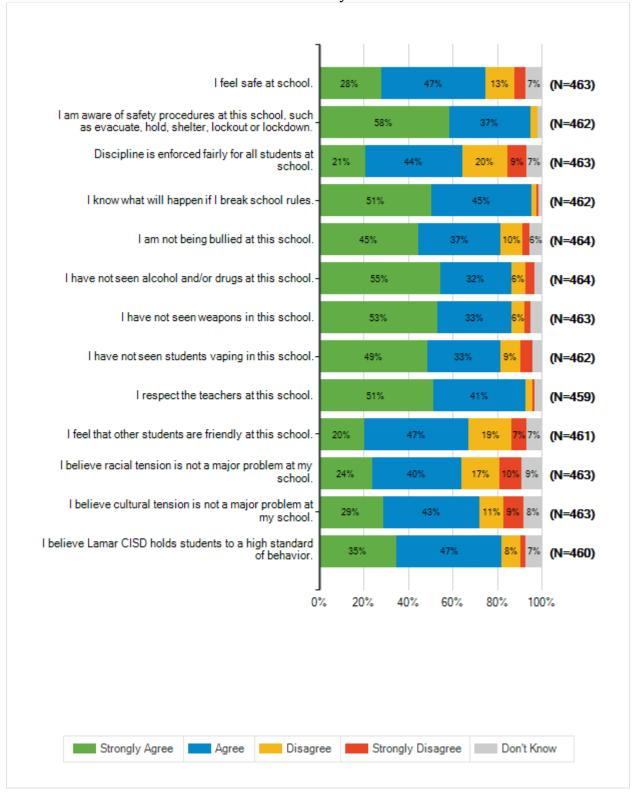


	bsp						
Ho	w strongly do you agree or d	lisagree wit Strongly Agree	Agree	e following sta Disagree	Strongly Disagree	Don't Know	Total Response
a)	I receive support that addresses my individual	93	233	69	12	56	463
a)	needs.	20%	50%	15%	3%	12%	403
h)	I receive the support I need to prepare for the next grade	140	239	47	6	27	459
٠,	level/life after high school.	31%	52%	10%	1%	6%	400
c)	My teacher(s) is/are available	120	249	56	10	27	462
Ο,	when needed.	26%	54%	12%	2%	6%	702
٩)	I adapt to changes easily.	102	216	95	30	18	461
<i>a j</i>	radapt to origing casily.	22%	47%	21%	7%	4%	701
۵)	I handle frustrations well.	78	197	110	50	26	461
<i>-)</i>	Thanalo Hadiations well.	17%	43%	24%	11%	6%	701
f)	I can complete all my assignments in a timely	116	228	70	18	30	462
,	manner.	25%	49%	15%	4%	6%	102
			1				
	I receive support that addres	ses my indiv	idual needs	20%	50%	15% 12% ((N=463)
	I receive the support I ne grade le	ed to prepare evel/life after l		31%	52%	10% 6% ((N=459)
	My teacher(s) is/are	e available w	hen needed	26%	54%	12% 6% (N=462)
	ı	adapt to cha	nges easily	22%	47%	21% 7%	(N=461)
		l handle frust	rations well	17% 4	3% 2	11% 6% ((N=461)
	I can complete all my assignr	ments in a tim	ely manner	25%	49%	15% 6%	N=462)
] 0%	6 20% 4	40% 60%	80% 100%	
	Strongly Agree	Agree	Disagre	a	gly Disagree	Don't Know	

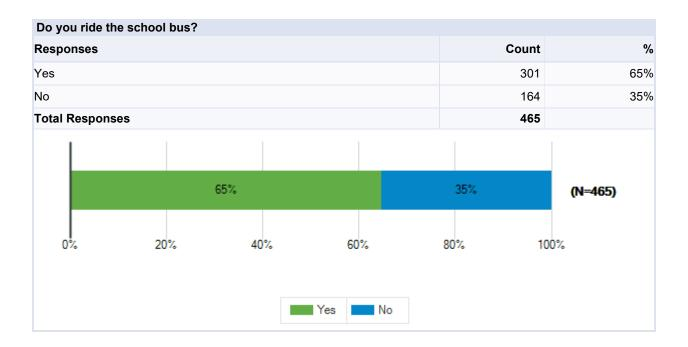
&r	bsp						
Нс	ow strongly do you agree or d	lisagree with	each of the	following sta	atements?		
		Strongly Agree	Agree	Disagree	Strongly Disagree	Don't Know	Total Responses
	A principal, teacher, guidance counselor, or college &	0	0	0	0	0	
(a)	career facilitator has given me advice on how to apply for scholarships.	0%	0%	0%	0%	0%	0
	A principal, teacher, guidance counselor, or college & career facilitator has given	0	0	0	0	0	
(b)		0%	0%	0%	0%	0%	0
	A principal, teacher, guidance counselor, or college &	0	0	0	0	0	
(c)	career facilitator has explored post-high school career and education paths with me.	0%	0%	0%	0%	0%	0
	TI	here were n	o response	es to this qu	iestion.		

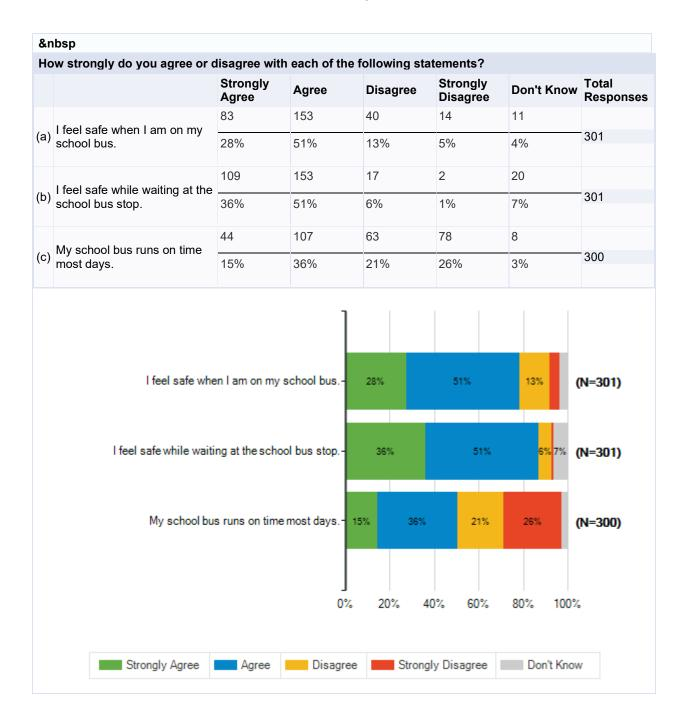
How strongly do you agree or disagree with each of the following statements? Strongly Strongly Total Agree Disagree **Don't Know** Agree Disagree Responses 289 147 16 6 6 My parents/guardians ask me about my day at school. 464 1% 62% 32% 3% 1% 126 204 91 18 25 My parents/guardians (b) participate in school activities 464 27% 44% 20% 4% 5% with me. My parents/guardians 151 179 67 14 53 (c) communicate with my teachers about how I am 464 33% 39% 14% 3% 11% doing in school. My parents/guardians or 240 170 25 13 17 other family members help 465 me with my homework if I 52% 37% 5% 3% 4% ask. My parents/guardians ask me about my day at school. -62% (N=464) My parents/guardians participate in school activities 27% 44% 20% (N=464)with me. My parents/guardians communicate with my teachers 33% 39% (N=464)about how I am doing in school. My parents/guardians or other family members help me 52% (N=465)with my homework if I ask. 0% 20% 40% 60% 80% 100% Strongly Agree Strongly Disagree Don't Know Agree Disagree

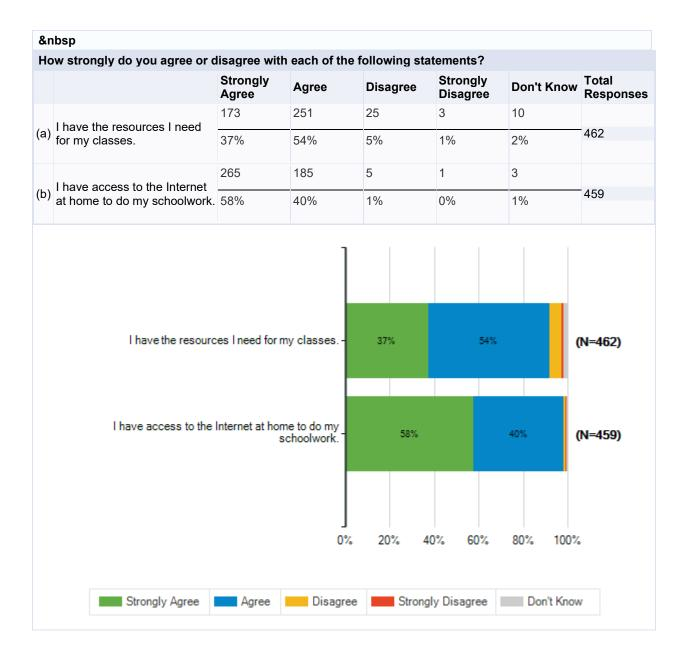
	bsp			- £-11	.4		
Но	w strongly do you agree or d	Strongly Agree	Agree	Disagree	Strongly Disagree	Don't Know	Total Responses
		129	217	60	24	33	Табранов
(a)	I feel safe at school.	28%	47%	13%	5%	7%	463
	I am aware of safety procedures at this school,	270	169	13	2	8	
(b)	such as evacuate, hold, shelter, lockout or lockdown.	58%	37%	3%	0%	2%	462
	D I	96	203	92	40	32	
(c)	Discipline is enforced fairly for all students at school.	21%	44%	20%	9%	7%	463
	I know what will be a new if I	234	207	9	5	7	
(d)	I know what will happen if I break school rules.	51%	45%	2%	1%	2%	462
	I am not being bullied at this	207	171	45	15	26	
(e)	school.	45%	37%	10%	3%	6%	464
	I have not seen alcohol	253	147	29	19	16	
(f)	and/or drugs at this school.	55%	32%	6%	4%	3%	464
	I have not seen weapons in	246	153	29	12	23	
(g)	this school.	53%	33%	6%	3%	5%	463
	I have not seen students	225	151	41	25	20	
(h)	vaping in this school.	49%	33%	9%	5%	4%	462
	I respect the teachers at this	235	190	14	5	15	
(i)	school.	51%	41%	3%	1%	3%	459
	I fool that ather at identa and	94	216	89	30	32	
(j)	I feel that other students are friendly at this school.	20%	47%	19%	7%	7%	461
	I believe racial tension is not	111	185	78	47	42	
(k)	a major problem at my school.	24%	40%	17%	10%	9%	463
	I believe cultural tension is	133	200	50	41	39	
(I)	not a major problem at my school.	29%	43%	11%	9%	8%	463
	I believe Lamar CISD holds	161	216	39	10	34	
(m)	students to a high standard of behavior.	35%	47%	8%	2%	7%	460

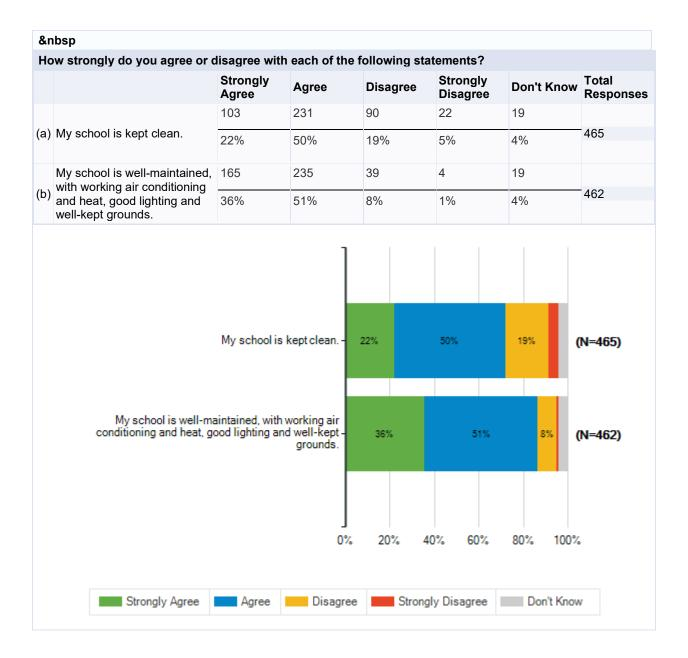


	llying	Strongly			Strongly		Total
		Agree	Agree	Disagree	Disagree	Don't Know	Response
	If I tell a teacher or other adult that someone is bullying me,	175	199	36	14	34	
a)	that person will do something to help.	38%	43%	8%	3%	7%	458
	Students here make it clear	75	160	125	59	41	
၁)	that bullying is not tolerated.	16%	35%	27%	13%	9%	460
	Tkk	252	173	18	5	12	
c)	Teachers here make it clear that bullying is not tolerated.	55%	38%	4%	1%	3%	460
	If I tell a teacher or otl bullying me, that person v			38%	43%	8% 7% ((N=458)
		will do someth	ning to help. ¯		43%		(N=458) (N=460)
	bullying me, that person v	will do someth	llying is not tolerated.			6 13% 9%	,
	bullying me, that person v Students here make it	will do someth	llying is not tolerated.	16% 35		6 13% 9%	(N=460)
	bullying me, that person v Students here make it	will do someth	llying is not tolerated.	16% 35		6 13% 9%	(N=460) (N=460)



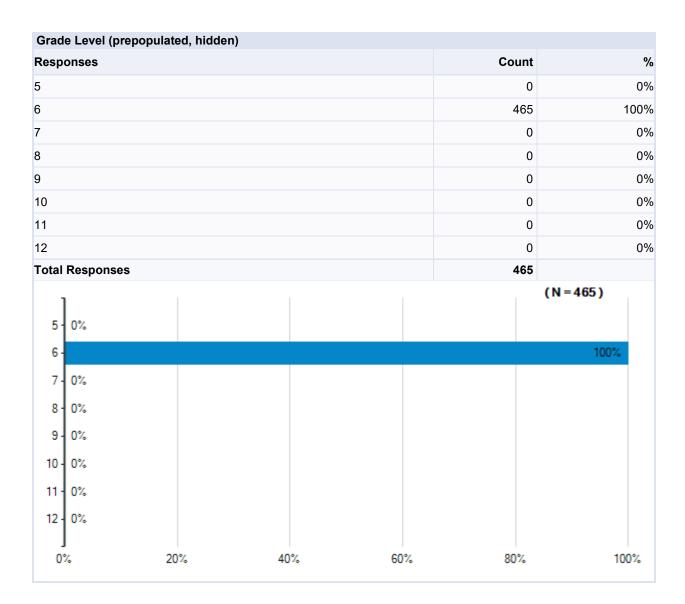


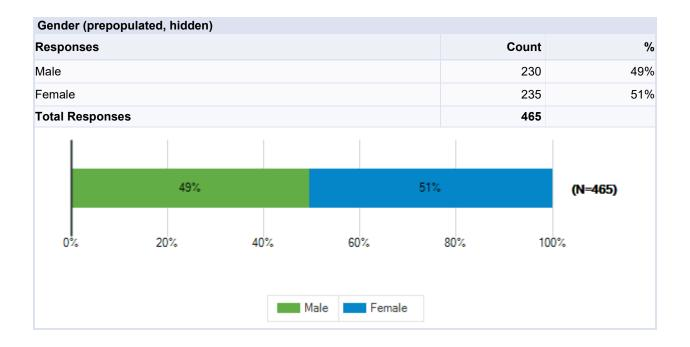




Overall Perceptions of Equity Thinking about Lamar CISD, how strongly do you agree or disagree with each of the following statements? Strongly Strongly **Total** Agree Disagree **Don't Know** Agree Disagree Responses 161 199 25 5 71 All students have equitable (a) access and opportunity to 461 35% 43% 5% 1% 15% succeed. 3 122 195 24 118 The district distributes (b) resources equitably to all 462 26% 42% 5% 1% 26% schools in the district. The campus equitably 158 190 16 4 91 represents students and (c) families of diverse 459 34% 41% 1% 20% 3% backgrounds. 112 172 18 9 149 (d) Curriculum materials are culturally diverse. 460 24% 37% 4% 2% 32% All students have equitable access and opportunity to 35% 43% 15% (N=461)succeed. The district distributes resources equitably to all 26% 26% (N=462)schools in the district. The campus equitably represents students and families 34% 20% (N=459)of diverse backgrounds. Curriculum materials are culturally diverse. -32% (N=460)0% 20% 40% 60% 80% 100% Strongly Agree Strongly Disagree Don't Know Agree Disagree

Culture and Climate Thinking about your school, how strongly do you agree or disagree with each of the following statements? Strongly Strongly Agree Disagree **Don't Know** Agree Disagree Responses 233 180 5 6 39 School leaders and staff at (a) my school are welcoming to 463 50% 39% 1% 1% 8% families of all cultures. 2 School leaders and staff at 206 191 55 10 my school are welcoming to 464 families of all economic 44% 41% 2% 0% 12% backgrounds. School leaders and staff at 214 197 12 5 36 my school are welcoming to (c) families of all 464 1% 8% 46% 42% 3% races/ethnicities. 227 190 2 36 School leaders and staff at (d) my school are welcoming to 464 49% 41% 2% 0% 8% families of all religions. School leaders and staff at 227 177 8 3 47 my school are welcoming to 462 families who speak 49% 38% 2% 1% 10% languages other than English. School leaders and staff at my school are welcoming to 50% 39% (N=463)families of all cultures. School leaders and staff at my school are welcoming to 44% (N=464)families of all economic backgrounds. School leaders and staff at my school are welcoming to 46% 42% 8% (N=464)families of all races/ethnicities. School leaders and staff at my school are welcoming to 49% 41% (N=464)families of all religions. School leaders and staff at my school are welcoming to 49% 38% (N=462)families who speak languages other than English. 0% 20% 40% 60% 80% 100% Strongly Agree Agree Disagree Strongly Disagree



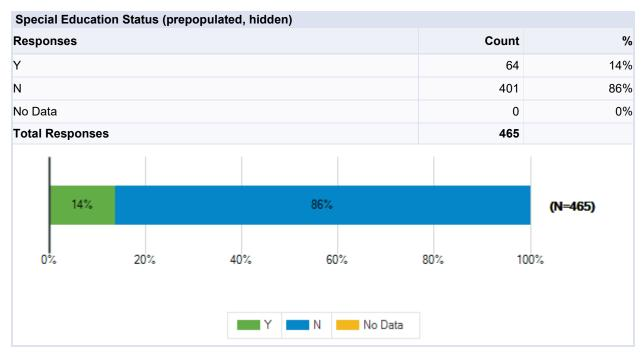


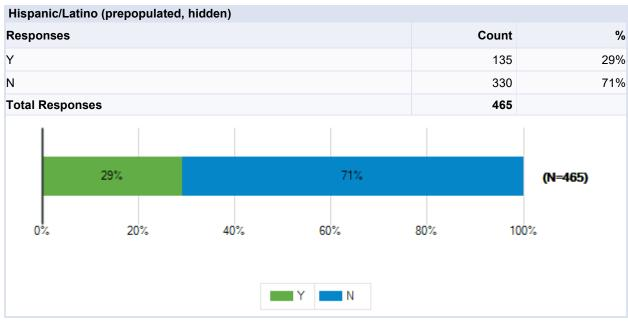
Responses				Count	9/
NOT ECON DIS				92	20%
ELIGIBLE FREE				27	6%
No Data				334	72%
ELIGIBLE REDUCE				11	2%
OTH ECON DISADV				1	0%
Total Responses				465	
NOT ECON DIS- ELIGIBLE FREE - 6% No Data -	20%		72%		
ELIGIBLE REDUCE - 2% OTH ECON DISADV - 0%					
0%	20%	40%	60%	80%	100%

Language Spoken at Home(prepopulated, hidden)	Count	0/
Responses	Count	%
AFRIKAANS	0	0%
AKAN	0	0%
ALBANIAN, TOSK	0	0%
AMHARIC	0	0%
ARABIC	8	2%
BALINESE	0	0%
BENGALI	1	0%
BOSNIAN	0	0%
BURMESE	0	0%
CAMBODIAN	0	0%
CANTONESE	2	0%
CEBUANO	0	0%
CHAOCHOW/TEOCHIU	0	0%
CHINESE	0	0%
CROATIAN	0	0%
CROW	0	0%
CZECH	0	0%
EFIK	0	0%
ENGLISH	378	81%
ESKIMO	0	0%
ESTONIAN	0	0%
ETHIOPIC	0	0%
EWE	0	0%
FARSI	0	0%
FINNISH	0	0%
FRENCH	1	0%
FUKIEN/HOKKIEN	0	0%
GERMAN	0	0%
GUJARATI	3	1%
HAINANESE	0	0%
HAITIAN-CREOLE	0	0%
HAKKA	0	0%
HAUSA	0	0%
HEBREW	0	0%
HINDI	0	0%
HUNGARIAN	0	0%
IBO/IGBO	3	1%
ILONGGO	0	0%

22 25 diffiate but vey for beautifies		
INDONESIAN	0	0%
ITALIAN	0	0%
JAPANESE	0	0%
KACHE	0	0%
KONKANI	0	0%
KOREAN	0	0%
KRIO	0	0%
KURDISH	0	0%
LAOTIAN	0	0%
LINGALA	0	0%
LITHUANIAN	0	0%
LUGANDA	0	0%
MALAY	0	0%
MALAYALAM	3	1%
MANDARIN	4	1%
MANDE	0	0%
MARATHI	0	0%
NATIVE AMERICAN LANGUAGES	0	0%
NEPALI	0	0%
NORWEGIAN	0	0%
No Data	0	0%
ORIYA	0	0%
OTHER LANGUAGES	2	0%
PANJABI	0	0%
PASHTO	1	0%
PILIPINO	2	0%
POLISH	0	0%
PORTUGUESE	3	1%
RUSSIAN	2	0%
SAMOAN	0	0%
SERBIAN	0	0%
SHANGHAI	0	0%
SHONA	0	0%
SIKKIMESE	0	0%
SINDHI	0	0%
SINHALESE	0	0%
SOMALI	0	0%
SOTHO	0	0%
SPANISH	36	8%
SWAHILI	0	0%
SWEDISH	0	0%

TAIWANESE/FORMOSAN/MIN NAN	0	0%
TAMIL	0	0%
TELUGU	0	0%
THAI	1	0%
TIBETAN	0	0%
TIGRINYA	2	0%
TIWA	0	0%
TURKISH	1	0%
UKRAINIAN	0	0%
URDU	5	1%
VIETNAMESE	3	1%
YORUBA	4	1%
Total Responses	465	





Total Responses	73 7 104 3 465	60 16 2 22 1 (N=465)
Asian American Indian or Alaskan Native Black or African American Native Hawaiian or Other Pacific Islander Total Responses	73 7 104 3 465	16 2 22 1
American Indian or Alaskan Native Black or African American Native Hawaiian or Other Pacific Islander Total Responses	7 104 3 465	2 22 1
Black or African American Native Hawaiian or Other Pacific Islander Total Responses	104 3 465	22
Native Hawaiian or Other Pacific Islander Total Responses	3 465	1
Native Hawaiian or Other Pacific Islander Total Responses White -	465	
		(N = 465)
White - 60		(N = 465)
Asian - 16% American Indian or Alaskan Native - 2% Black or African American - 22% Native Hawaiian or Other Pacific Islander - 1%	0%	

